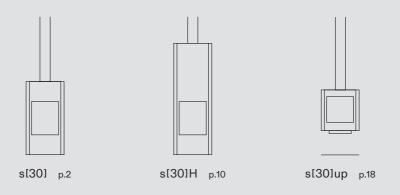
stûv

The essential fire

Revolutionary with its "3 in 1" system, the s30 family offers three modes of use: glass door, solid door and loading door. Switching from one mode to the other is a simple gesture. Powerful, economical and easy to maintain, s30s are available in a range of configurations. They come with a range of practical and attractive accessories.

wood-burning stoves

freestanding appliance that requires no finishing work to install



wood-burning insert

appliance to be integrated into a wall or chimney breast



s[30]in p.26







Choosing Stûv means ensuring a very high level of satisfaction.

s[30]



Emblematic of Stûv, the s30 can be installed in a 360° rotating configuration so that the stove can be oriented in the desired direction.

The s30 offers high-efficiency combustion combined with a wide range of uses. Harmonious and efficient, it combines ease of use with the pleasure of seeing the fire.

Performance*

Energy efficiency class

Energy efficiency index

Output

Output range

Nominal efficiency

Seasonal efficiency

Fine particle emissions

CO emissions

NOx emissions

COV/COG emissions

Range of wood consumption

s[30]

Logs - Maximum length

Weight

Standards

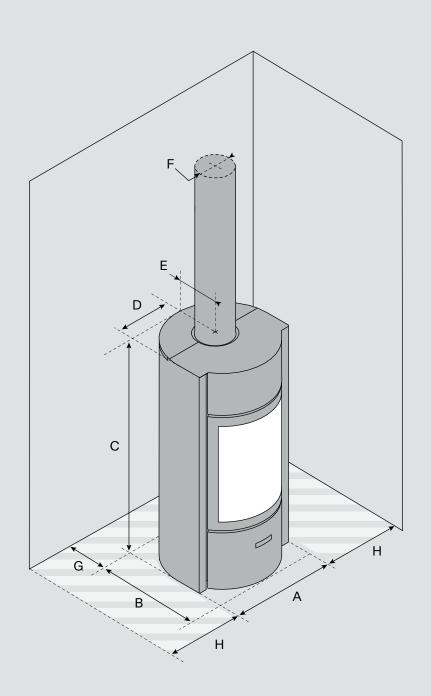
A+	
108	
10 kW	
6 - 12 kW	
81%	
71%	
28 mg/Nm ³	
0,05 %	
141 mg/Nm ³	
57 mg/Nm ³	
1,7 - 3,3 kg/h	



50 cm

215 kg

EcoDesign 2022



s[30]

[A] Width	575 mm
[B] Depth	560 mm
[C] Height	1230 mm
[D] Flue axis - side	287 mm
[E] Flue axis - rear	237 mm
[F] Smoke outlet diameter	150/180 mm
[G] Minimum rear safety distance	100 mm*
[H] Minimum side clearance	100 mm*
Ø External air connection	100 mm
Colour	StûvGrey

Glass

Width	405 mm
Height	535 mm

^{*} Caution: when using the turntable (optional rotating top exit kit), the minimum safety distance from walls that may face the glass is 800 mm.



© Julien Fernandez

Shared warmth



Choosing Stûv means opting for the quality of your fireplace.

s[30]H



The powerful s30-H offers a number of options, such as an accumulation system that stores part of the heat for prolonged diffusion in off mode.

The s30-H can also be supplied in a pivoting configuration. It can be rotated up to 360°, so you can turn the stove in the direction you want.

Performance*

Energy efficiency class

Energy efficiency index

Output

Output range

Nominal efficiency

Seasonal efficiency

Fine particle emissions

CO emissions

NOx emissions

COV/COG emissions

Range of wood consumption

s[30]H

Logs - Maximum length

Weight

Standards

108	
10 kW	
6 - 12 kW	
81 %	
71 %	
28 mg/Nm ³	
0,05%	
141 mg/Nm ³	
57 mg/Nm ³	
1,7 - 3,3 kg/h	

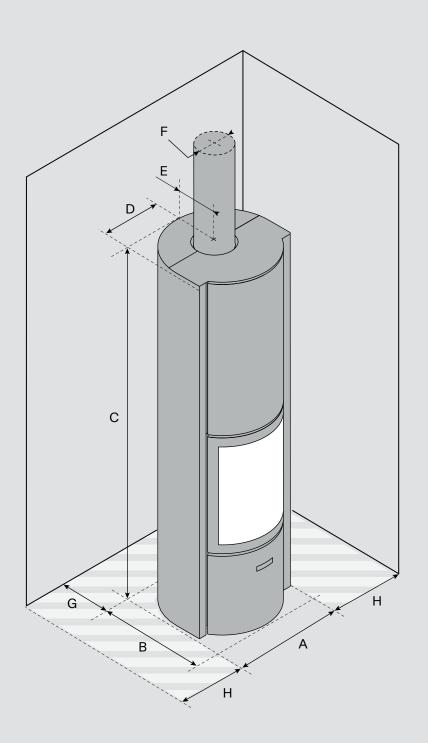


A+

50 cm

220 kg / 366 kg (with refractory brick)

EcoDesign 2022



s[30]H

[A] Width	575 mm
[B] Depth	560 mm
[C] Height	1950 mm
[D] Flue axis - side	287 mm
[E] Flue axis - rear	237 mm
[F] Smoke outlet diameter	180 mm
[G] Minimum rear safety distance	100 mm*
[H] Minimum side clearance	100 mm*
Ø External air connection	100 mm
Colour	StûvGrey

Glass

Width	405 mm
Height	535 mm

^{*} Caution: when using the turntable (optional rotating top exit kit), the minimum safety distance from walls that may face the glass is 800 mm.



Burning heart



Choosing Stûv means indulging yourself all the way.

s[30]up



Elegant and efficient, this suspended fireplace creates a feeling of space while offering an unobstructed view of the flame. It also features Stûv's revolutionary "3 in 1" system. system, the s30-up is ideal for small, space-saving spaces.

Performance*

Energy efficiency class

Energy efficiency index

Output

Output range

Nominal efficiency

Seasonal efficiency

Fine particle emissions

CO emissions

NOx emissions

COV/COG emissions

Range of wood consumption

s[30]up

Logs - Maximum length

Weight

Standards

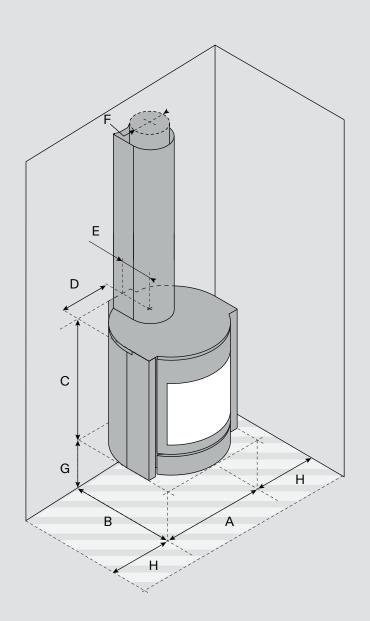
112
8,5 kW
5 - 9 kW
83 %
74 %
23 mg/Nm ³
0,07 %
103 mg/Nm ³
52 mg/Nm³
1,3 - 2,4 kg/h



33 cm

151 kg

EcoDesign 2022



s[30]up

[A] Width	575 mm
[B] Depth	605 mm
[C] Height	745 mm
[D] Flue axis - side	287 mm
[E] Flue axis - rear wall	190 mm
[F] Smoke outlet diameter	180 mm
[G] Lower clearance	330 mm
[H] Minimum side clearance	100 mm
Ø External air connection	63 mm
Optional ventilation kit	-
Colour	StûvGrey

Glass

Width	405 mm
Height	345 mm



© François Chevalier

Suspended moments



Choosing Stûv means taking care of your environment.		

s[30]in



Easy to install, the s30-in is designed to be built into a partition or existing masonry. Stûv also offers innovative ready-to-install solutions.

Equipped with the "3 in 1" system, for three modes of use, the insert offers a bird's eye view of the flames, enhanced by a gentle enveloping warmth.

Performance*

Energy efficiency class

Energy efficiency index

Output

Output range

Nominal efficiency

Seasonal efficiency

Fine particle emissions

CO emissions

NOx emissions

COV/COG emissions

Range of wood consumption

s[30]in

Logs - Maximum length

Weight

Standards

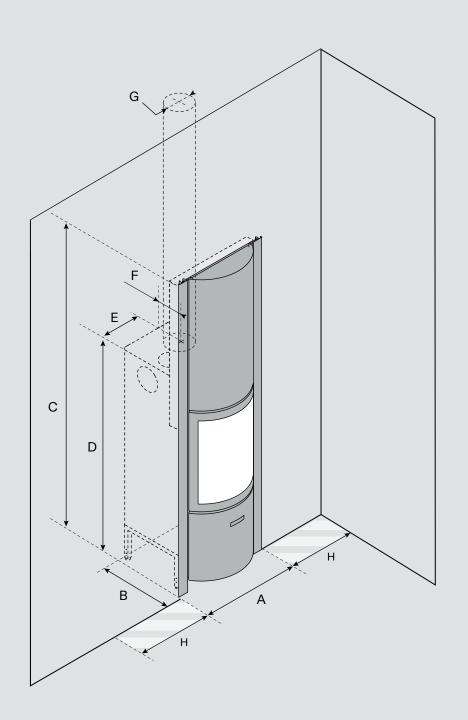
A+
108
10 kW
6 - 12 kW
81 %
71 %
28 mg/Nm ³
0,05 %
141 mg/Nm ³
57 mg/Nm ³
1,7 -3,3 kg/h



50 cm

200 kg

EcoDesign 2022



s[30]in

607 mm*
460 mm*
2000 mm - 2800 mm*
1346 mm
295 mm
185 mm
180 mm
100 mm
100 mm
✓
StûvGrey

Glass

Width	405 mm
Height	535 mm

^{*} Caution: be sure to add the insulation thicknesses defined by your local regulations to the dimensions of the recess.

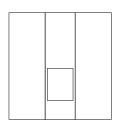


© Laurent Brandajs

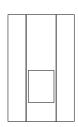
Additional top s30-in



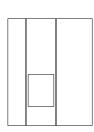
Front panels s30-in



Wide symmetrical

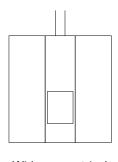


Narrow symmetrical

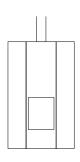


Asymmetrical right or left

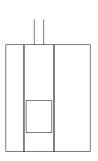
Ready-to-install s30-in



Wide symmetrical



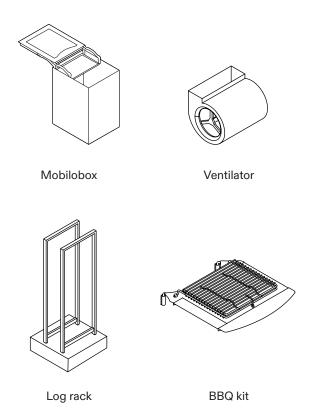
Narrow symmetrical



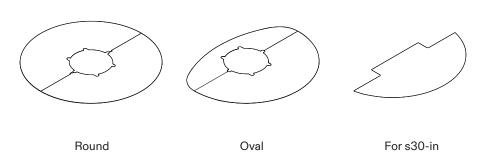
Asymmetrical right or left



Accessories



Floor plates









s[30]

ISIMPLEI Simplicity is the watchword in the design of this appliance. In terms of design, installation, operation and maintenance. IUNIQUEI The unique, patented 3-mode operating system has revolutionised the contemporary wood-burning stove sector. It is an asset in terms of both use and

operation. IPOWERFUL! This high-performance stove offers high-efficiency combustion. The refractory bricks inside the heating element store the heat and release it constantly and abundantly. IACCUMULATOR! The s30-H model can be fitted with an accumulation system that stores heat and releases it slowly, over several hours, long after the fire has gone out. This option prolongs the feeling of warmth and well-being, particularly in homes with low thermal efficiency. IPRACTICAL! A chimney sweeping hatch is standard and accessible, making it easy to maintain the flue (except on the s30-up). ICLEVER! A large ash drawer is fitted to all models (except the s30-up). This reduces the frequency of maintenance and greatly simplifies it. ICLEAN! For an impeccable view of the fire, a stream of air sweeps across the glass and carries away the dust that comes from combustion. IDURABLE! High-quality materials, precise assembly and a simple shape are just some of the advantages that ensure its longevity.

The Stûv families

s[6]







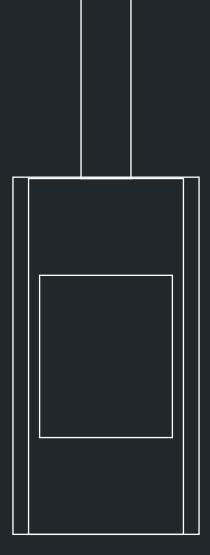
s[µM]



s[21]

s[22]





Documents and photos are not contractual. Stüv reserves the right to make changes without notice. This catalogue has been carefully compiled; however, we decline all responsibility for any errors.

Stûv fireplaces are designed and manufactured by Stûv sa - Belgium - stuv.com